Slovenia's road safety in an EU Context

Road Safety at local level
Road Safety PIN Talk
5 December 2008
Ljubljana



Introduction to ETSC

- The European Transport Safety Council (ETSC) is a non-governmental organisation promoting an independent science-based approach to road safety policy
- Supported in our work by 42 member organisations across Europe
- Funded by our members, the European Commission and corporate sponsors
- Bringing together practitioners, researchers, policymakers and parliamentarians from across the whole of the EU.

www.etsc.be





ETSC's Road Safety PIN

Road Safe

- is a programme aimed at ranking European countries' road safety performances with the purpose to identify achievements and shortcomings and to promote best practice across Europe
- is working through the ETSC's EU-wide network of over 200 experts and a well-placed Panel member in each Member State (Mr. Tomaž Pavcic)
- Is delivering Flashes, Annual reports, International events
 ... and PIN Talks
 - → National events in each Member State to encourage that country's road safety efforts
- ETSC is grateful to Toyota Motor Europe and the Swedish Road Administration for their sponsorship



EU ambition

EU target to cut by 50% yearly road deaths between 2001 and 2010

Many Member States have adopted similar **national targets**

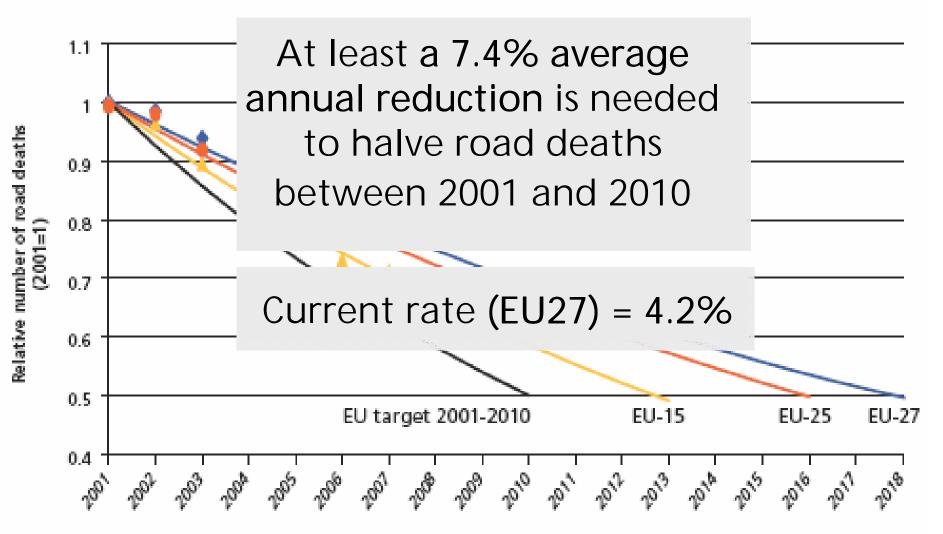
Commission review 2006 has shown that the EU is off target







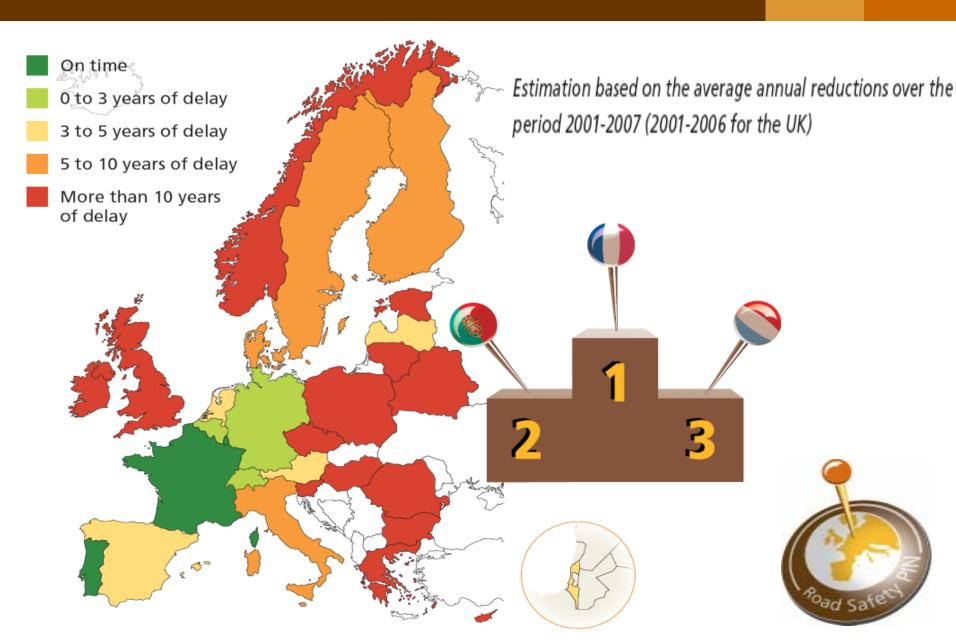
The EU needs further efforts



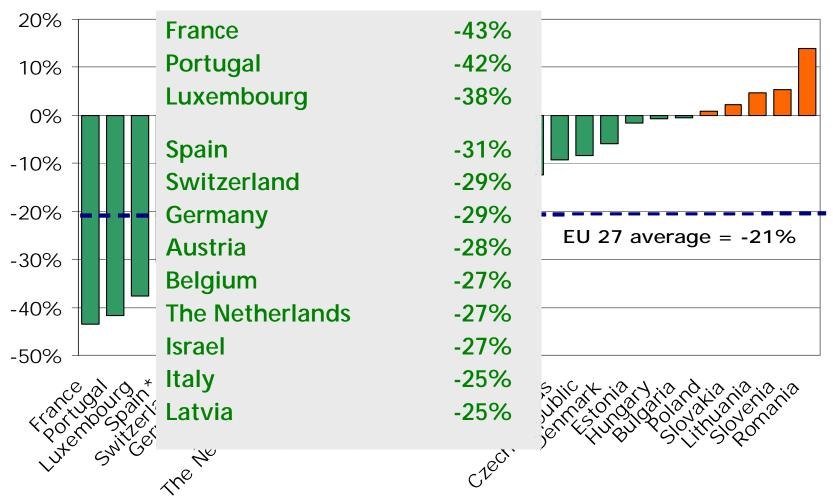




Expected year of reaching the target



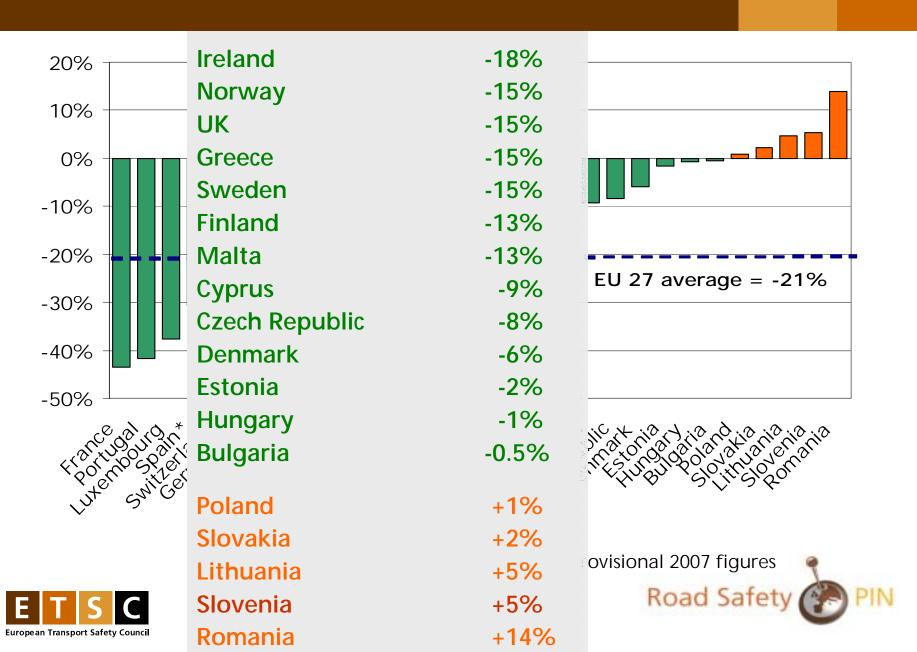
Reduction in road deaths 2001-2007 (%)



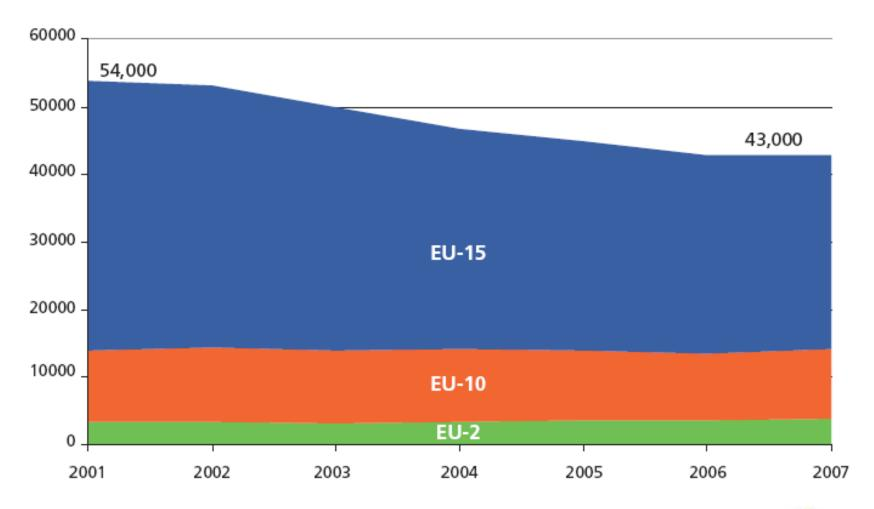




Reduction in road deaths 2001-2007 (%)



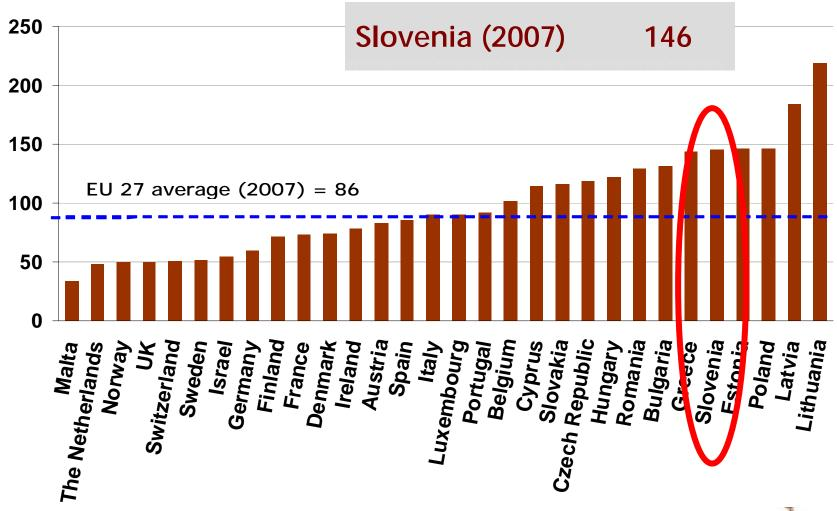
Share in the trend by group of Member States







Road deaths per million population (2007)







Main contributors to road deaths

•	Speed	30%
	•	

•	Drink	diving	25%

Non use of seat belts

Fail to stop at red traffic light

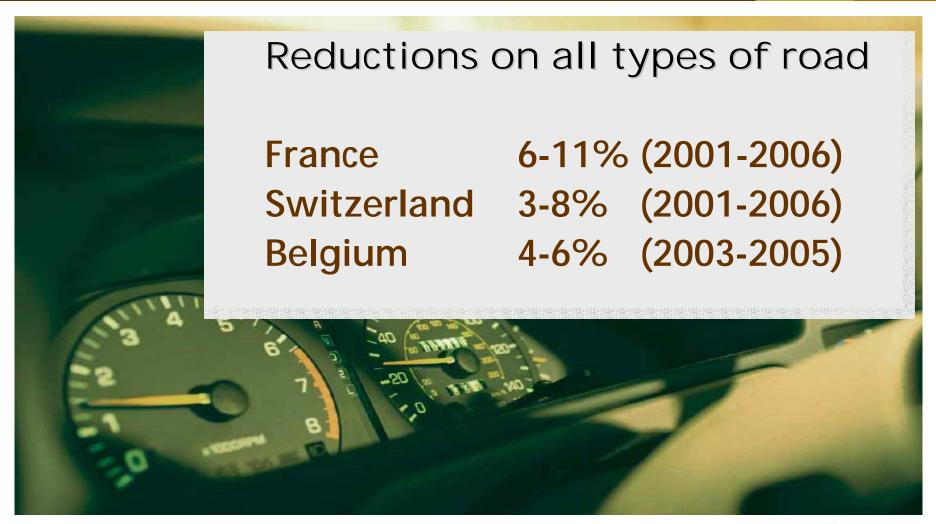
Tot.: 76%

(Source: European Commission – Estimations on 2004 data)





Changes in driving speeds







Drink driving deaths

Proportion of drink driving deaths in all deaths (2005)			
Austria	6%		
Denmark	23%		
France	29%		
Switzerland	19%		
Slovenia	32%		



European Transport Safety Council

Each country has its own way of identifying deaths from drink driving accidents, so these percentages cannot be compared.

Drink Driving enforcement

Austria:

- Introduction of roadside alcohol tests 2005.
- 20% Drink Driving deaths (2005)

Switzerland:

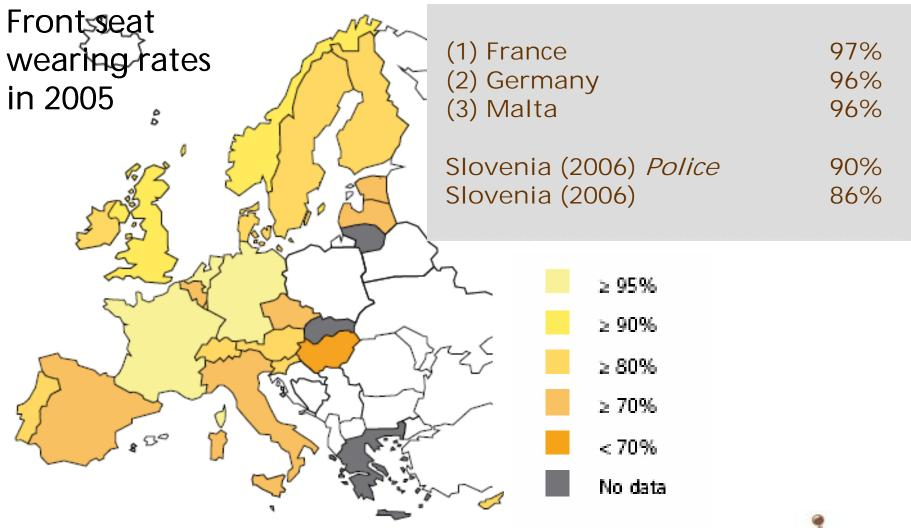
- Introduction of 0.5 BAC limit and random breath testing in 2005.
- - 25% fatal Drink Driving accidents (2005 2006).







Ranking on seat belt use







Safety of motorways

(Deaths / 109 km driven in 2006)

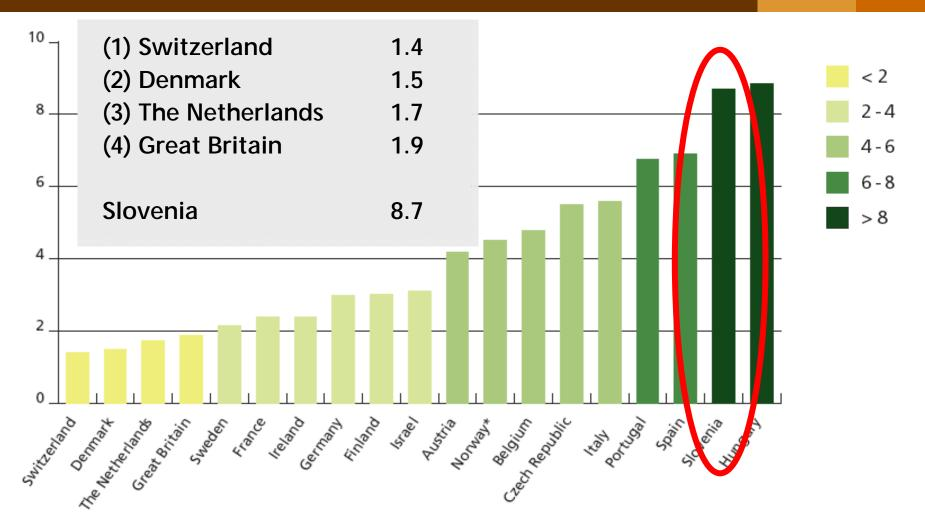
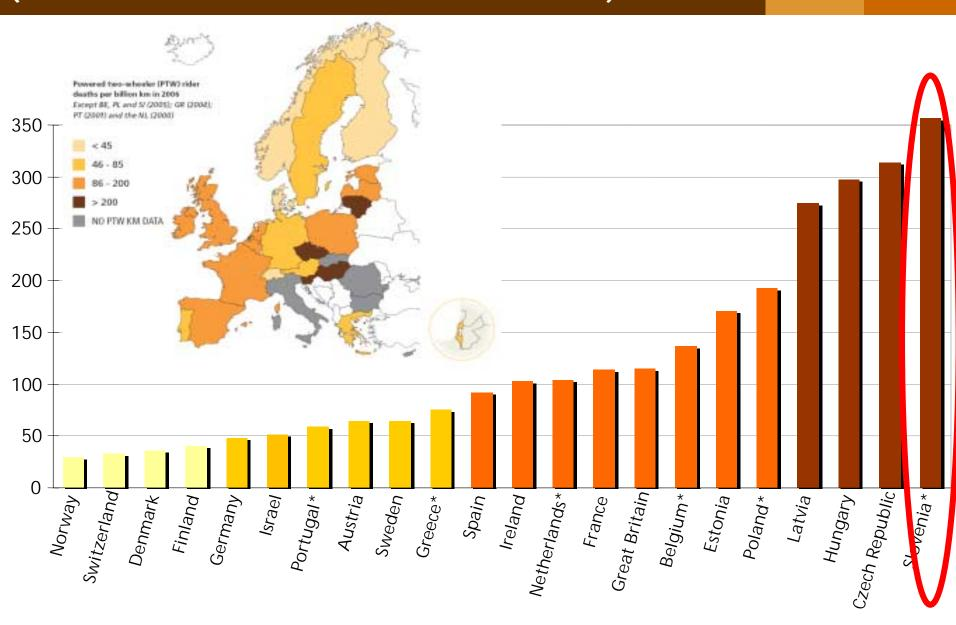


Fig. 1: Number of deaths on motorways per billion vehicle-km in 2006.





Risk to motorcyclist riders (PTW rider deaths/109km ridden in 2006)



Risk to motorcyclists and car drivers

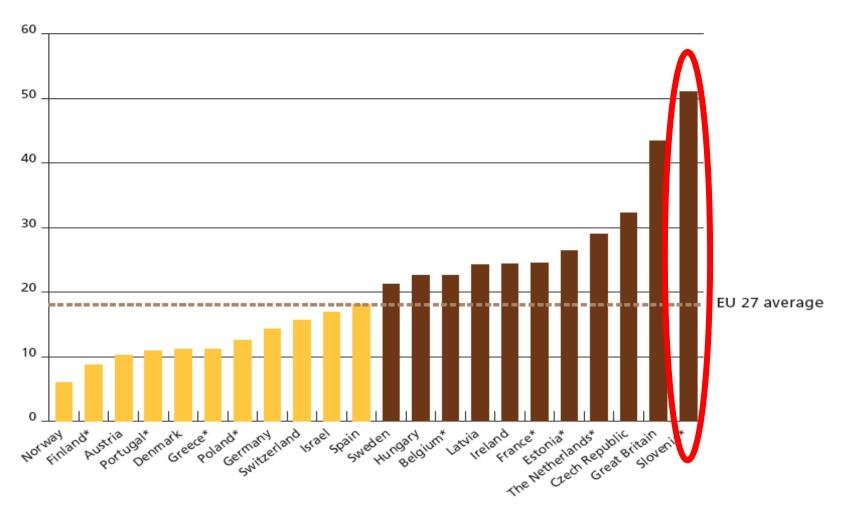


Fig.2: Ratio of death rate per billion km ridden by PTW riders to corresponding rate for car drivers in 2006. *PL, BE, FI, FR, EE and SI (2005); GR (2004); PT (2001) and NL (2000)





Capital cities' ranking

Average annual percentage change in mortality over the period 1997 2007







Today's PIN Talk

- help to raise the profile of the road safety effort here in Slovenia and encourage everyone involved in it
- focus on road safety at local level
- compare performances at local level
- emphasise that the effort here is helping all Europe to address a Europe- wide problem so we all need to learn from one another.
- share the best practice experience of the U.K.





Hvala za pozornost



