





Vehicles



**Road Safety** 









Ljubo Zajc





## **REVIEW FROM 2001**



**Drivers** 



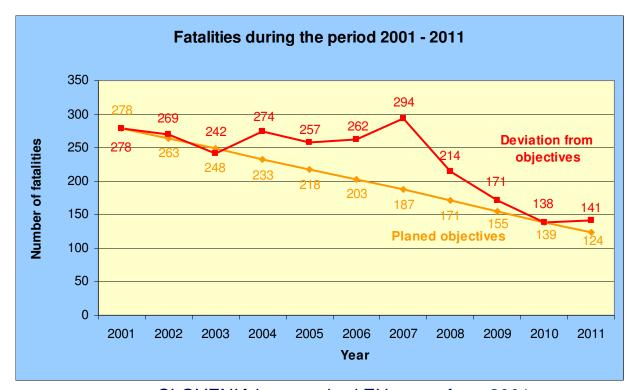
**Vehicles** 



Road Safety



Prevention



SLOVENIA has reached EU target from 2001



Reduced the number of fatalities for 50 %





## **EU - SLOVENIA COMPARISON**



**Drivers** 



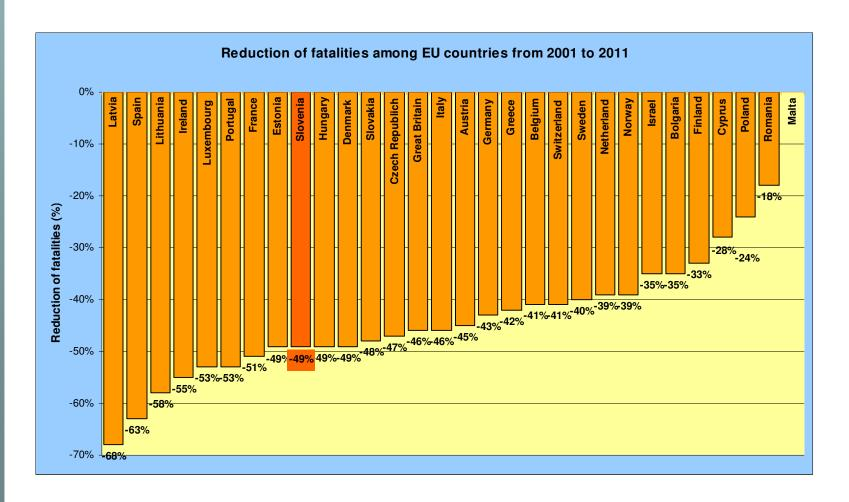
**Vehicles** 



**Road Safety** 

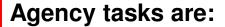


Prevention





# TOGETHER TOWARDS RETTER ROAD SAFETY



- Organization and implementation of analytic research in the field of road safety,
- Preventive and Education progammes,
- Task related to the National road safety programme,
- Task related to drivers and vehicles
- Organization and implementation of independent investigation of the most serious traffic accidents,
- Road safety audits relating to all phases of road planning, constructing and maintaining, in accordance with directive 2008/96/ec of the european parlament and of the council of 19 november 2008 on road infrastructure safety management and based on public roads act,
- Implementation of rehabilitation programmes for drivers convicted of speeding, driving under the influence of alcohol, drugs and medicines



Drivers



**Vehicles** 



**Road Safety** 



Prevention



## THE NEW NATIONAL ROAD SAFETY PROGRAMME (2013-2022)



### **MAIN GOAL**



2021



35 deaths/mio

210 people/mio severely injured



**Drivers** 

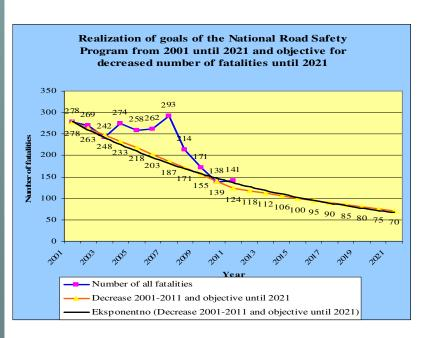
**Vehicles** 

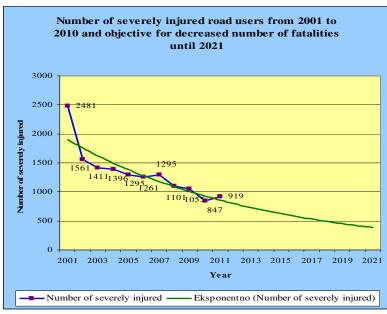


**Road Safety** 



Prevention











**Drivers** 



Vehicles



**Road Safety** 



Prevention

### **National Road Safety Programmes**

1996/2001 Lonely rider syndrom

2001/2004 The cheapest measures

2007/2011 Driver have to accommodate to the Traffic System

2013/2022 Traffic System have to accommodate to the driver



### THE NEW NATIONAL ROAD SAFETY PROGRAMME

(2013-2021)



1. INTRODUCTION

2. VISION 0

3. ROAD SAFETY PRINCIPLES

4. STRATEGIC GOALS OF THE NATIONAL ROAD SAFTEY PROGRAMME

5. ORGANIZATIONAL ASPECTS REGARDING THE IMPLEMENTATION OF THE NATIONAL ROAD

SAFETY PROGRAMME

**5.1. NATIONAL ASSEMBLY** 

5.2. BOARD OF GENERAL DIRECTORS FOR MONITORING THE NATIONAL PROGRAMME

5.3. INTERDEPARMENTAL WORKING GROUP FOR COORDINATION AND MONITORING THE

**NATIONAL PROGRAMME** 

6. AREAS OF ROAD SAFETY AND GOALS

**6.1 ROAD INFRASTRUCTURE,** 

6.2 VEHICLES.

**6.3 ROAD SAFETY EDUCATION AND LIFELONG LEARNING,** 

**6.4 SURVEILLANCE,** 

6.5 MEDICAL ASSISSTANCE TO THE INJURED,

**6.6 OCCUPATIONAL AND ROAD SAFETY** 

6.7. ASSISTANCE TO VICTIMS AND RELATIVES OF VICTIMS OF ROAD ACCIDENTS

7. PARTIAL AREAS OF ROAD SAFETY AND GOALS

7.1 SPEED

7.2 ALCOHOL

7.3 POWERED TWO-WHEELERS

7.4 CYCLISTS

7.5. TRACTOR DRIVERS

**7.6 PEDESTRIANS** 

7.8 SEAT BELT AND RESTRAINT SYSTEMS

7.9 YOUNG DRIVERS

**7.10 ELDERLY DRIVERS** 

7.11 ROAD RAILWAY CROSSINGS

8. CIVIL SOCIETY

9. SOCIALLY RESPONSIBLE COMPANIES AND OTHER COMPANIES IN THE ROAD SAFTEY FIELD

10. IMPLEMENTATION, MONITORING AND IMPLEMENTATION ASSESSMENT OF THE NATIONAL

**ROAD SAFETY PROGRAMME** 

11. FINANCING

12. CONCLUSIONS



**Drivers** 



**Vehicles** 



**Road Safety** 



Prevention





## PERIODIC PLAN COVERING THE YEARS 2013 AND 2014 (INDEX)



**Drivers** 



**Vehicles** 



**Road Safety** 



Prevention

- I. <u>INTRODUCTION</u>
- 2. AIMS AND TARGETS
- 3. ROAD SAFETY IN SLOVENIA
- 4. PREVENTIVE AND OTHER ACTIVITIES

### **4.1 COORDINATED ACTIVITIES**

#### A) SPEED

- **B) ALCOHOL**
- **C) POWERED TWO-WHEELERS**
- D) CYCLISTS
- **E) TRACTOR DRIVERS**
- F) PEDESTRIANS
- **G) SEAT BELT AND RESTRAINT SYSTEMS**
- H) YOUNG DRIVERS
- I) ELDERLY DRIVERS
- **J) ROAD RAILWAY CROSSINGS**
- **K) MOBILE PHONES**

### **4.2. OTHER MAIN ACTIVITIES AND MEASURES OF STAKEHOLDERS**

- **4.2.1 TRAFFIC SAFETY AGENCY**
- 4.2.2. MINISTRY OF INFRASTRUCTURE AND SPATIAL PLANNING
- 4.2.3. DARS, SLOVENIAN MOTORWAY COMPANY
- 4.2.4. SLOVENIAN ROADS AGENCY
- 4.2.5. MINISTRY OF INTERIOR
- 4.2.6. MINISTRY OF EDUCATION, SCIENCE, CULTURE AND SPORT
- 4.2.7. MINISTRY OF HEALTH
- 4.2.8. MINISTRY OF JUSTICE AND PUBLIC ADMINISTRATION
- 4.2.9. MINISTRY OF AGRICULTURE AND ENVIRONMENT
- **4.2.10 MINISTRY OF DEFENCE**
- 1. MAIN PROJECTS
  - 5.1. SECTION CONTROL
  - **5.2. EMERGENCY MEDICAL**
  - **5.3. MANAGEMENT OF BLACK SPOTS**
- **5.4. REGENERATION OF COMMUNITY COUNCILS**
- 6. FINANCING



### **PREVENTIVE CAMPAIGNS 2012**





### **Drivers**



**Vehicles** 



**Road Safety** 



Prevention

DAY/	2012											
MONTH	January	February	March	April	May	June	July	August	September	October	November	December
Monday	10	54				*			10	(O)		
Tuesday					1					PEDESTRIANS		
Wednesday		1			2			1				
Thursday		2	1		3			2		<u>⊬</u>	1	
Friday		3	2		4			3		S	2	
Saturday		4	3		5			4	/n		3	1
Sunday	1	<b>6</b> 5	4		6		1	5	DE SCHOOL YEAR	/// <u> </u>	4	2
Monday	2	<b>ž</b> 6	5	2	7	4	2	6	SCHO YEAR	0	5	3
Tuesday	3	≤ 7	6	3	8	5	3	7	三 古 苗 4	9	6	4
Wednesday	4	<b>≅</b> 8	7	4	□ 9	6	4	8		10	<b>o</b> 7	5
Thursday	5	<b>S</b> 9	8	5	Ш 10	7	5	9	<b>留</b> 6 7	11	<u>₹</u> 8	6
Friday	6	PEDESTRIANS 01 02 04 04	9	6	SPEED 11 12	8	6	10	<b>4</b> 0 7	12 13	7 8 9 10 10 11	7
Saturday	7	ii 11	10	7		9	7	11	8	13	10	8
Sunday	8	Contract Con	11	8	13	10	8	12		14	**********	9
Monday	9	13	12	9	14	co l	9	13		15		ய <b>ഗ</b> <sup>10</sup>
Tuesday	10	14	13	10	15	<b>5</b> 14	<u>v</u> 10	<u>o</u> 14		16	13	<b>⊒ □</b> □ 11
Wednesday	11	15	14	MOTOR 11 12 13 14 15 16 16 17	TOHO 16 18 19 20 20	CYCLISTS	S 10 11 12	W 20 0 20 0 20 0 20 20 21	12	16 17 18 18 19 20 21 21	14	MOBILE 11 12 13 14
Thursday	12	16	15	J 12	오 17		12	> 16		¥ 18	15	일 표 13
Friday	13		16	> 13	Ö 18	6 . M	ည္ 13	မှ 17	14	O 19	16	( Trees ( ) ( )
Saturday	14	1.8	17	~ ~ !!	O 19		ō	ō 18	15			15
Sunday	15	19	18	0 15	<b>∀</b> 20		E 15	5 19	16		18	16 17
Monday	111 (0 17	∠ <b>0</b> 20	19	5 16	21	18	OX 13 14 15 0X 16 16 17	<b>9</b> 20 21	≥ 17	22	19	17
Tuesday		A 5 21	20 21	¥ 17	22	19	1.6	21	18 19 00 19 20	23	20 21	18
Wednesday	8 6	≥ 5 22 20 22	() 20	18 19	23				19	24	21	19
Thursday Friday	MOBILE PHONES	RAILWAY CROSSINGS 72 72 72 72 72 72 72 72 72 72 72 72 72	22 23	20	24 25 26	21 22 23 24	20 20 21 21 22 22 22 22 22 22 22 22 22 22 22	23 24 25 26 26 26		25 26 27	22 23	18 19 20 21 22 23
Saturday	S T 10	\$ 0 24		20 21	25 26	H 22	20 21 21 22	H 25	<b>≥</b> 21	20∠	23 24	21
Sunday		_ P	Ö %	21 22	20 27	ds 53	d 4	S S	23	4.0 28	44 25	44 30
Monday	22	27	<b>6</b> 26			25	23	27		29	26	24
Tuesday	23 24 25 26	28	20 21 22 23 24 25 26 26 27	21.51 24 25		26	24	28		29		24 25 26 27 28 29 30
Wednesday	25	20	28			27	25	29		30 31	<b>□</b> 28	26
Thursday	25		29	7 26 26		28	26	30		31	Ĭ 29	27
Friday	27		30	8 ::		29	27	31			70 28 29 30 30	20
Saturday	28		31	O 54		30	28		20 29		Z	20
Sunday	29			88888888888		30	29		30		A <sub>L</sub>	20
Monday	30	000000000000000000000000000000000000000	000000000000000000000000000000000000000	29 30	100000000000000000000000000000000000000	600000000000000000000000000000000000000	30	000000000000000000000000000000000000000	10000000000000000	000000000000000000000000000000000000000	00000000	31
Tuesday	31			50			31					3,

Legenda: Preventive action Speed Other actions:

Preventive action Alcohol Preventive action Pedestrians Preventive action Safety belt Preventive action Salety belt
Preventive action Motorcyclists
Preventive action Railway crossings
Beginning of school year
Preventive action Mobile phones Mobility week Children's week Cyclists

October - May 2012 January - December 2012 October - November 2012 Euchires (safety belts for children): First ride, safe ride: Flawless vehicle - safe vehicle: Training to safety ride a bicycle: Helmet protects the clever head: March - June 2012 March - May 2012 March - May 2012 April - May 2012 January - June, Sept. - December 2012 Safe bycicle: What you know about traffic: Traffic workshops:







Drivers



Vehicles



Road Safety



Prevention

## **THANK YOU FOR YOUR ATTENTION!**